

Disclaimer

This presentation is provided by Staude Capital Limited, a company incorporated in England and Wales. Staude Capital Limited is an appointed representative of Mirabella Advisers LLP, which is authorised and regulated by the Financial Conduct Authority. Mirabella Financial Services LLP is the investment manager of the Global Value Fund and has seconded the investment team at Staude Capital to manage the Global Value Fund. The content of this presentation is provided for information purposes only. It does not constitute or form any offer to issue or sell, or any solicitation of any offer to subscribe or purchase, shares, units or other interests in investments referred to herein.

The information herein is believed to be reliable and has been obtained from sources believed to be reliable, but we make no representation or warranty, express or implied, with respect to the fairness, correctness, accuracy, reasonableness or completeness of the information and opinions. In addition, we have no obligation to update, modify or amend this communication or to otherwise notify a reader in the event that any matter stated herein, or any opinion, projection, forecast or estimate set forth herein, changes or subsequently becomes inaccurate. We are not acting and do not purport to act in any way as an advisor or in a fiduciary capacity. We therefore strongly suggest that recipients seek their own independent advice in relation to any investment, financial, legal, tax, accounting or regulatory issues discussed herein. Analyses and opinions contained herein may be based on assumptions that if altered can change the analyses or opinions expressed. Nothing contained herein shall constitute any representation or warranty as to future performance of any financial instrument, credit, currency rate or other market or economic measure.

The information contained in this presentation or subsequently provided to the recipient whether orally or in writing, is provided to the recipient on the terms and conditions set out in this notice.

To the full extent permitted by law:

- (a) no representation or warranty (express or implied) is given; and
- (b) no responsibility or liability (including in negligence) is accepted,

With regards to the truth, accuracy or completeness of any statement, opinion, forecast, information or other matter (whether express or implied) contained in this presentation or as to any other matter concerning them.

To the full extent permitted by law, no responsibility or liability (including in negligence) is accepted:

- (a) for or in connection with any act or omission, directly or indirectly in reliance upon the content of this presentation; and
- (b) for any cost, expense, loss or other liability, directly or indirectly, arising from, or in connection with, any omission from or defects in, or any failure to correct any information,

in this presentation or any other communication (oral or written) about or concerning them.

Non-IFRS financial information has not been subject to audit or review.

There can be no assurance nor should it be assumed that future investment performance of any vehicle will conform to any performance examples or targets set forth in this report or that such investments will be able to avoid losses. No representation or warranty is made as to whether assumptions made in connection herewith will be proved to be correct or whether future results will occur as projected or will be attained.

This presentation does not constitute or form part of any offer to issue or sell, or any solicitation of any offer to subscribe or purchase, any interest ("Interests") in any investment vehicle, nor shall it or the fact of its distribution form the basis of, or be relied on in connection with, any contract therefor.

This communication and the information contained herein is confidential and may not be reproduced or distributed in whole or in part without our prior written consent.

THE CASE STUDIES CITED IN THIS DOCUMENT ARE INCLUDED FOR ILLUSTRATION PURPOSES ONLY AND DO NOT PURPORT TO REPRESENT ALL INVESTMENTS MADE BY THE GLOBAL VALUE FUND.

PAST PERFORMANCE IS NOT NECESSARILY INDICATIVE OF FUTURE RESULTS.

Agenda



- 1. Introduction The Global Value Fund
- 2. What are markets pricing in? What are the second page stories?
- 3. Protecting shareholder capital
- 4. Case studies
- 5. Appendices

1. Introduction - The Global Value Fund (ASX: GVF)

The Global Value Fund

Our core discount capture strategy targets returns comparable with global equity markets while aiming for a significantly lower risk profile

A focus on listed securities which are undervalued relative to a defined and observable asset value.

• A discount to "break-up" value

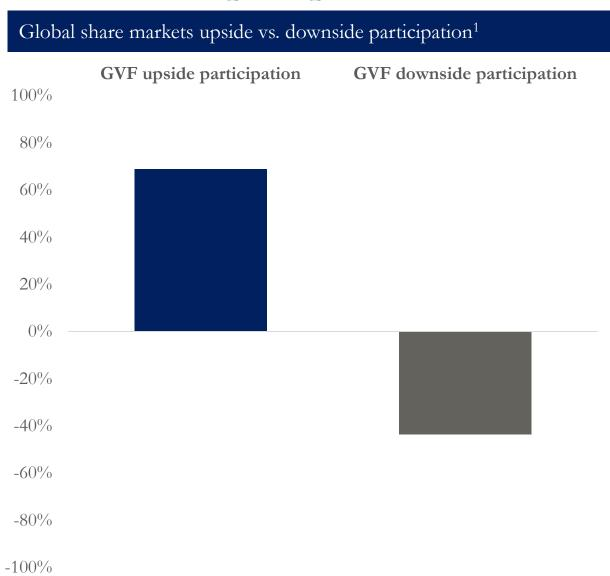
Closed-end funds (CEFs) will form the core of our investment universe

• Internationally, CEFs are a mainstream asset class, with an investable universe of >US\$400Bn

A variety of passive and active techniques are used to unlock value for our investors We operate on a global stage; investing around the world and across asset classes



A focus on capital preservation



Since IPO we have participated in 69%¹ of the upside in global share markets, but only 44%¹ of market declines.

1 Global share markets refers to the MSCI All Country World Index in A\$ terms. Data source: Bloomberg LP and Staude Capital as of 30th September 2018.



The Global Value Fund at a glance

ASX code: GVF

IPO Price: \$1.00

Share Price: \$1.085¹

No. Shares: 147M

Mkt Cap: \$160M

Listed: July 2014

11.8%

Annualised adjusted NTA return since IPO²

Objective

To generate equity market like returns when measured over time, but to do so with significantly less risk than a typical global share market portfolio.

27.0

Total cents per share of grossed up dividends declared since IPO

Directors

Jonathan Trollip (Chair)
Chris Cuffe
Geoff Wilson
Miles Staude

7.5%

Indicated FY2019 grossed up vield³

It is the Board's intention to pay regular dividends so long as the Company is in a position to do so

Please note that past performance is not indicative of future returns

Unless otherwise stated, data sourced from Bloomberg LP and Company reports.

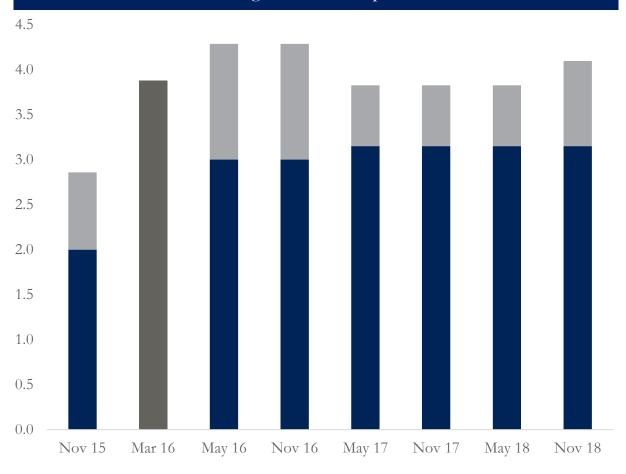
¹ Share price of GVF shares as at 30th September 2018.

² From IPO to 30th September 2018. NTA adjusted for tax paid, dividends, dilution from options exercised and other minor balance sheet items. Data source: Staude Capital. 7

³ Based on September 2018 month end price of \$1.085/share and Company guidance for FY2019 dividends of 6.3 cents per share, 70% franked.

GVF dividend & option price history

Declared dividends, franking credits and option VWAP¹ since IPO²



■ Ordinary Dividend

■ Franking Credit

■ Option VWAP at Expiry

Current Board guidance³ is for FY2019 dividends of 6.3 cents per share, 70% franked

- Data source: The ASX. The Volume Weighted Average Price (VWAP) of the GVF Options (GVFO) traded from IPO to Expiry on the 10 March 2016.
- 2 Data source: Company reports.
- Comprising a declared 1H 2019 dividend of 3.15 cents per share, 70% franked, and Board guidance of a 2H 2019 dividend of 3.15 cents per share, 70% franked. The 2H 2019 dividend guidance is not a formal declaration of dividends. The size and payment of any final dividend for FY2019 will be subject to the Company having sufficient profit reserves and the dividend payment being within prudent business practices.

Please note that past performance is not indicative of future returns

2. What are markets pricing in?
What are the second page stories?

The key debates in the market today

The front page stories

Rising US interest rates

Controlled slow down in China

Trump's trade wars

A red hot US economy

Growth vs. Value debate

Europe approaching end of QE

Second page stories we are following

Where the market could be wrong

Are we late cycle in the bull market?

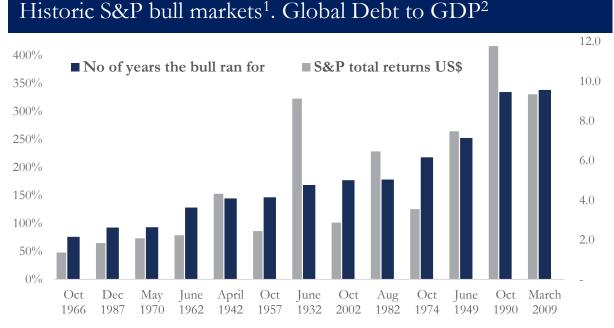
A dangerous 'new normal' in Western politics

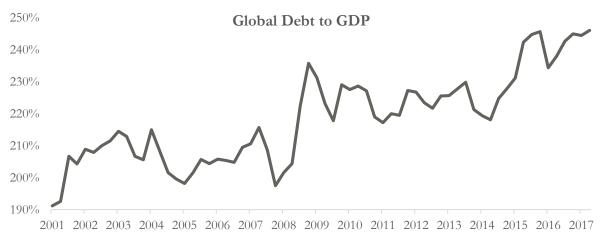
Market risks are rising, expected returns are not



Prospect of a hard landing in China

Market risks are rising





The longest US bull market in history, the second most profitable US bull market in history

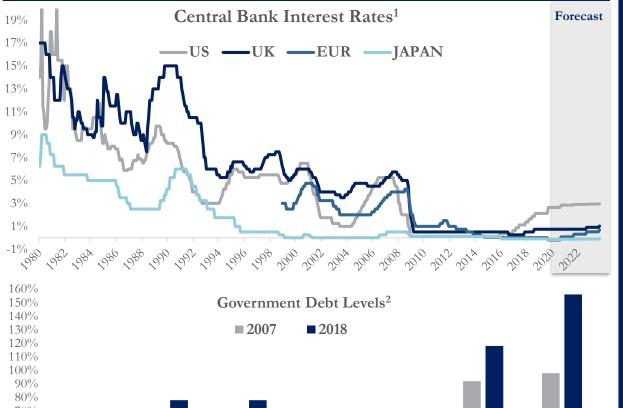
Data source: Bloomberg LP and Staude Capital as of 30th September 2018.

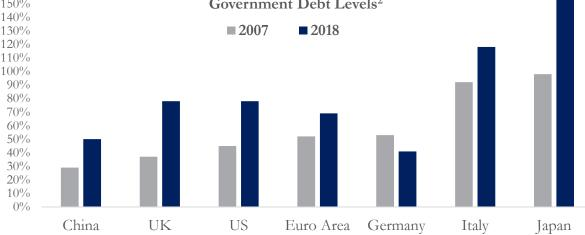
Global Debt to GDP has increased by 39% since 2007

2 Data source: © Bank for International Settlements Sept 2018.

Policy makers hands are tied

Few conventional tools available to fight the next recession





Please note that past performance is not indicative of future returns

Central Banks have little scope to cut rates in the face of a downturn

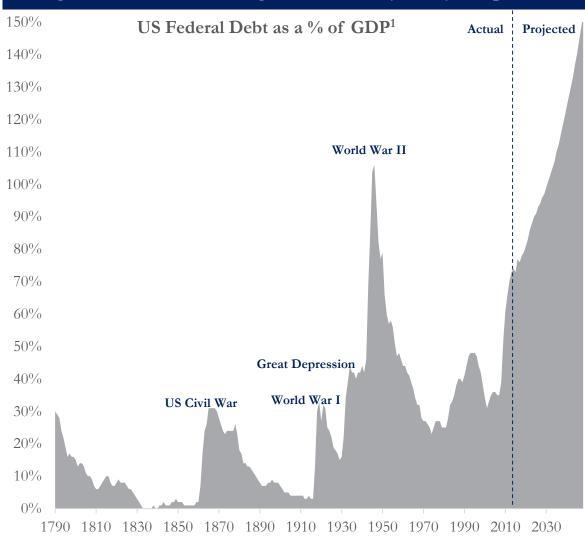
Data source: Bloomberg LP and Staude Capital as of 30th September 2018.

Governments have limited capacity for further fiscal expansion

2 Data source: The International Monetary Fund World Economic Outlook Database.

A new normal in Politics

The greatest threats to the global economy today are political



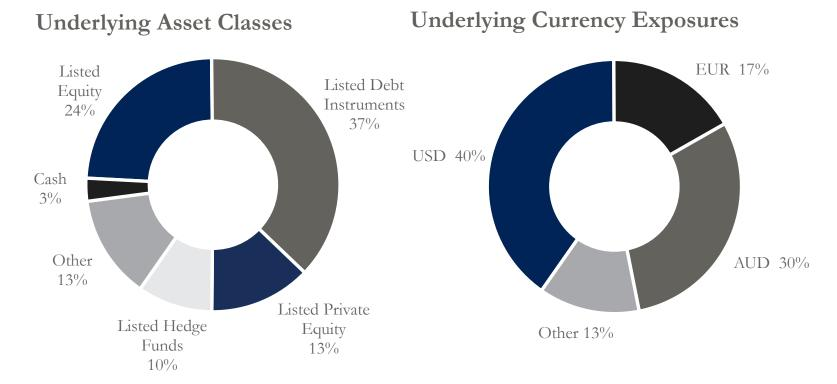
When the next downturn comes, politics could prevent the necessary response

1 Data source: Congressional Budget Office of the US. June 2018. The federal debt held by the public as a percentage of Gross Domestic Product.

3. Protecting shareholder capital at The Global Value Fund



Investment Portfolio^{1,2}

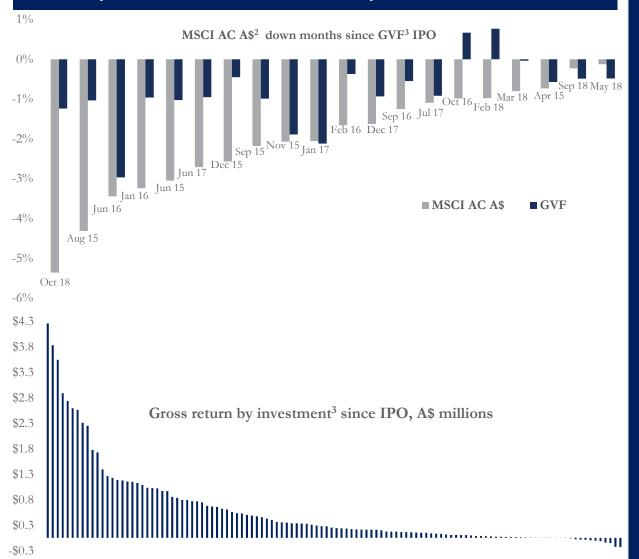


Diversification across asset classes lowers portfolio level risk

- 1 As at the 30th September, 2018
- 2 Data source: Staude Capital

Focus on Risk Management

Monthly drawdowns. Gross return by investment

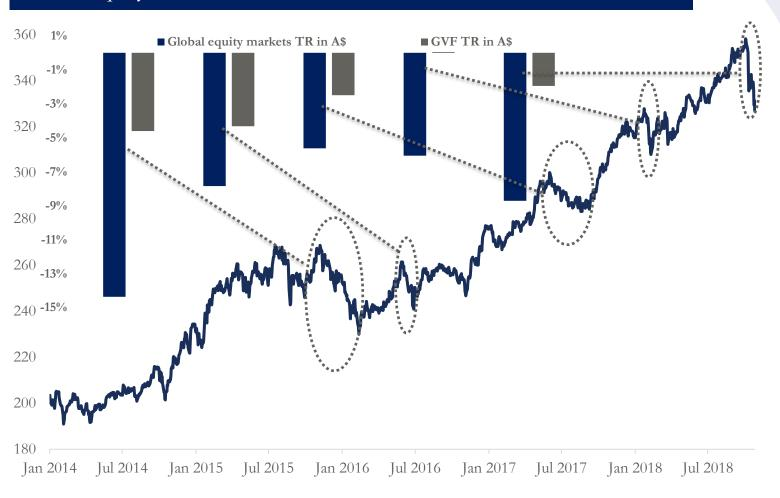


Our investment philosophy places a high importance on controlling for risk, whilst seeking to generate excess market returns

- 1 Data source: Bloomberg LP. MSCI AC A\$ is the MSCI All Country Index in Australian dollar terms.
- 2 Data source: Bloomberg LP and Staude Capital as of 30th September 2018. GVF's October 2018 return is a manager estimate, the administrator produced final NTA will be released by the 14th of November 2018.
- Gross return by investment shows the gross A\$ PnL of every investment the fund has made since IPO. This excludes the PnL effect from hedging and the returns from cash balances held in non-Australian currency. Gross returns are before taxes paid, expenses, management fees and dividends paid. Data sourced from Staude Capital as of 30th September 2018.

Protection when it counts

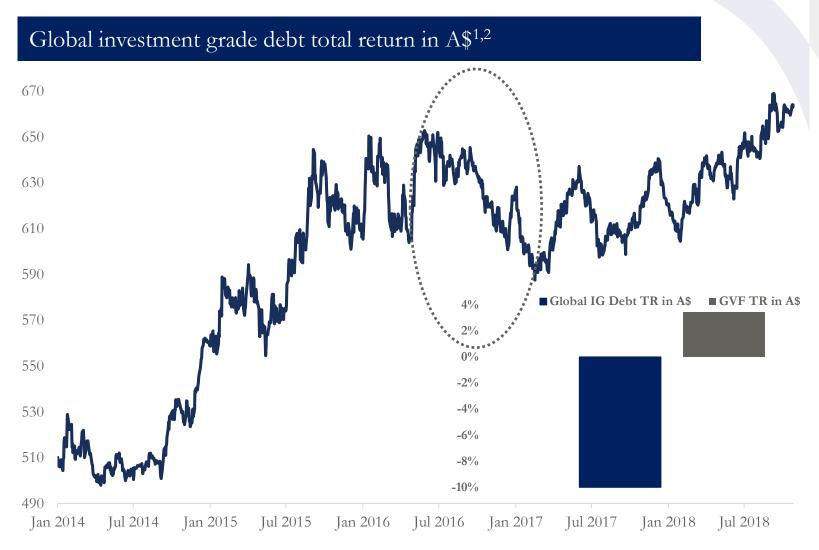




¹ Data source: Bloomberg LP and Staude Capital as of 26th October 2018.

² Global equity markets total return is the total return of the MSCI All Country World Index in Australian dollar terms.

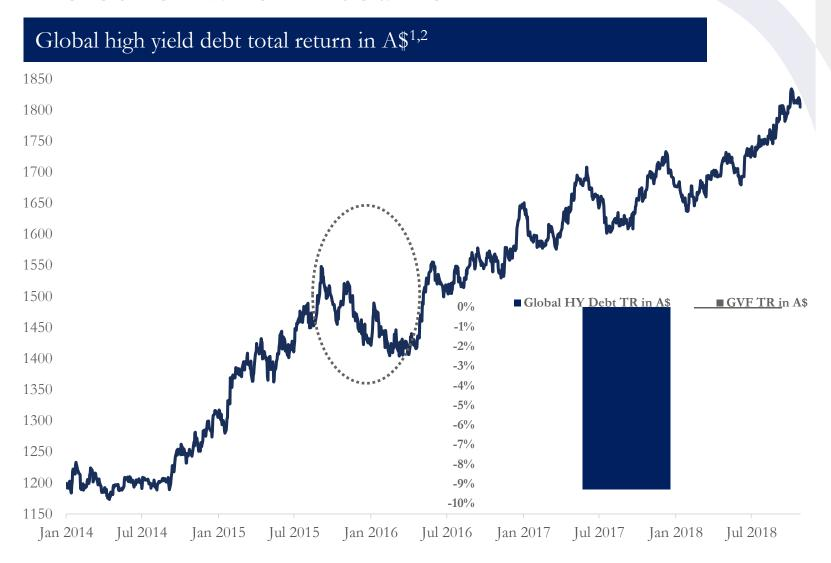
Protection when it counts



¹ Data source: Bloomberg LP and Staude Capital as of 26th October 2018.

² Global investment grade debt is the Bloomberg Barclays Global Aggregate Total Return Index in Australian dollar terms.

Protection when it counts

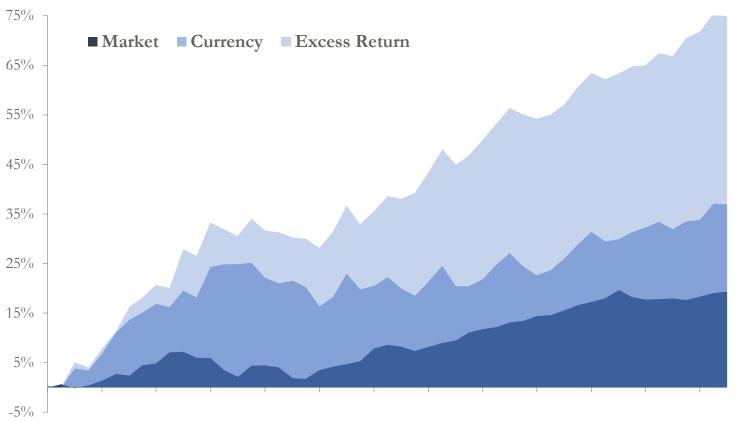


¹ Data source: Bloomberg LP and Staude Capital as of 26th October 2018.

² Global high yield debt is the Bloomberg Barclays Global High Yield Total Return Index in Australian dollar terms.

Gross investment returns¹ since IPO

Attributed by market², currency³ and excess returns⁴



Jul 14 Nov 14 Mar 15 Jul 15 Nov 15 Mar 16 Jul 16 Nov 16 Mar 17 Jul 17 Nov 17 Mar 18 Jul 18

- 1 Gross investment returns refers to the total GVF investment return before taxes paid, expenses, management fees, dividends paid and the impact of dilution from exercised company options. Data sourced from Staude Capital.
- 2 Gross returns attributable to the market exposures of the underlying assets held by the fund.
- 3 Gross returns attributable to the currency exposures of the underlying assets held by the fund.
- Excess return represents the returns in excess of currency and market returns, attributable to the manager's investment strategy. As at 30th September 2018.

4. Case studies

Case Study: London Listed Fund "A"

Trading opportunity: liquidity provision

Description

A closed-end fund listed on the London stock exchange that invests into UK listed companies.

It has >100 underlying holdings and is well diversified across a range of sectors, with the largest holding accounting for <5% of NAV.

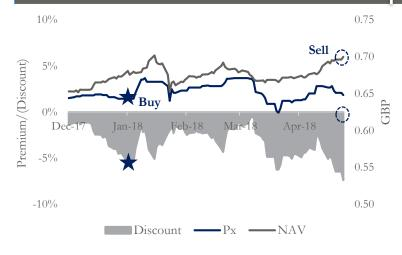
Investment Rationale

GVF secured a large block of stock at a c.5% discount to NAV in January 2018.

In order to keep the share price trading close to the NAV, the Fund offers an annual redemption facility.

Given the healthy diversification, reasonable fees and good performance of the underlying portfolio, GVF was happy holding this position until the discount contracted naturally or until the redemption facility was triggered.

London Listed Fund "A": Discount History



Result

GVF redeemed its entire holding at NAV within a few months.

Over a very short holding period, GVF generated a 6.5% total return, capturing both the full 5% of discount as well as benefiting from the returns of the underlying portfolio, which outperformed the market over our holding period.

¹ Data source: Bloomberg LP and Staude Capital. Please note that past performance is not indicative of future returns.

Case Study: DW Catalyst Fund

Corporate action: unlocking low risk value

Description

DW Catalyst Fund (DWCG) was a closed-end fund listed on the London stock exchange.

It was a feeder fund which invested all of its assets into a master credit hedge fund run by DW Partners.

DWCG was one of a shrinking universe of London listed hedge funds unable to control the share price discount to NAV.

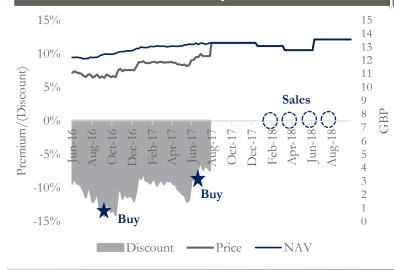
Investment Rationale

GVF first invested at the end of 2016 at 13.7% discount to NAV.

We invested with confidence that the NAV had a low risk profile and that a pending discount trigger mechanism could not be avoided.

This mechanism would be triggered if the share price discount to NAV was wider than 5%. This trigger would result in an optional 100% redemption at NAV less costs.

DWCG: Discount History



Result

Following the trigger, 58% of shareholders voted for redemption and after consultation with the Board, the Fund was put into voluntary wind down.

Prior to the Fund delisting in August 2017, GVF added to the position at a 7% discount to NAV. The position became 9.5% of the GVF NAV in November 2017, representing a high conviction holding.

Over our holding period the Fund has generated a 3.3% NAV return. GVF has however realised a 13.9% total return, unlocking considerable value on top of the underlying Fund's performance.

c.95% of the original NAV has been returned at NAV with the balance being held back until March 2019 for audit purposes.

¹ Data source: Bloomberg LP and Staude Capital. Please note that past performance is not indicative of future returns.

Case Study: Blue Capital Alternative Income

Corporate Activism: last line of defence

Description

Blue Capital Alternative Income Fund (BCAI): Invests into a master fund that owns a diversified portfolio of fully collateralised reinsurance-linked contracts, whose value is based on insured catastrophe event risks.

The risk/return profile of catastrophe risk is largely uncorrelated with traditional asset classes.

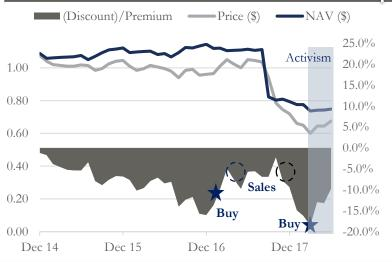
Investment Rationale

GVF invested into the fund in March 2017 at an 11% discount to NAV.

Discount control mechanism was triggered in August 2017 as the average discount was wider than 5%. Sales were made into the news of this announcement.

In September 2017, the US was hit by a series of unusually destructive hurricanes impacting the NAV. The Board backtracked on previous discount control commitments citing market conditions.

BCAI: Discount history



Engagement

GVF began buying again at a 22% discount in March 2018.

In April 2018, Staude Capital engaged with other shareholders and in May 2018 wrote an open letter to the BCAI Board ahead of a continuation vote of the Fund.

Despite the fact that the continuation vote failed to get shareholder support, the fund delisted and was put into liquidation in July 2018. GVF expects to receive NAV less the costs of liquidation over the next 12 months.

Following a >30% decline in the NAV over the holding period, GVF expects to make a return of +3.9%, an implied IRR +3.5%.

As at 31st July 2018

¹ Data source: Bloomberg LP and Staude Capital. Please note that past performance is not indicative of future returns.

Global Value Fund Limited

Company Details

Structure Listed Investment Company

Incorporated Australia

Service Providers

Investment Manager Mirabella Financial Services

Portfolio Manager Miles Staude

Staude Capital Limited¹

Head of Corporate Affairs Emma Davidson

Registrar Boardroom Pty Limited

enquires@boardroomlimited.com.au

Tel no. 1300 737 760

Prime Broker/Custodian Credit Suisse Group

Auditor Pitcher Partners Sydney

Company Secretary Mertons Corporate Services Pty Ltd

Tel no. (03) 8689 9997

1 Staude Capital Limited is an appointed representative of Mirabella Advisers LLP, which is authorised and regulated by the Financial Conduct Authority. Mirabella Financial Services LLP is the investment manager of the Global Value Fund and has seconded the investment team at Staude Capital to manage the Global Value Fund.

5. Appendices

Mirabella Financial Services

Best-in-class compliance and regulatory solution

- One of the largest regulatory hosts in Europe with assets under management of over US\$10Bn.
- Mirabella is wholly independent. There are no commercial links to the performance of its hosted funds and no fee sharing arrangements in place.
- By maintaining its independence in this way, Mirabella aims to provide a market leading regulatory and compliance framework, free from any conflicts of interest.

Dedicated regulatory and compliance infrastructure

Staude Capital Limited is an appointed representative of Mirabella Advisors LLP, which is authorised and regulated by the Financial Conduct Authority.



Organisational Chart

Mirabella Financial Services

Regulatory Host

Miles Staude

Portfolio Manager & Director

Emma Davidson

Investor Relations & Director

Robert Fairbairn James Dow

Investment Managers

Emma Beall

Middle Office & Support

Biographies

Miles Staude - Portfolio Manager & Director

Miles has over seventeen years of experience in trading, investment management and research, covering a wide range of financial markets. He is the Portfolio Manager of the Global Value Fund and serves as a Director on the Global Value Fund Board. Under Mirabella's regulatory license, Miles has overall responsibility for the GVF portfolio management team's trading and investment management activities.

Prior to founding Staude Capital, Miles spent ten years as a Portfolio Manager and Investment Analyst at Metage Capital, a London based investment management firm. Before joining Metage he spent five years as a sell-side equity analyst at RBC Capital Markets, based in both Sydney and London. Miles holds an Economics degree from the University of Sydney and is a CFA Charterholder.

Emma Davidson - Investor Relations & Director

Emma is an accomplished global investment advisor with over eighteen years of experience. She spent twelve years working in senior roles at a number of London investment banks, most recently as the UK head of cross asset sales at Citigroup. In 2011, she founded her own investment advisory boutique, Affinity Capital, which serves a range of global clients, and where she continues to serve as Chairman. Emma is responsible for the management and investor relations of Staude Capital and serves on the Staude Capital Board.

Emma was awarded the 2016 Enterprising Women of the Year Award, an annual tribute to the world's top female entrepreneurs. She has also been recognized as one of the Inspirational Women 2016: City innovators, awarded by Brummell magazine.

Biographies

Rob Fairbairn - Investment Manager

Under Mirabella's regulatory license, Robert is a member of the GVF portfolio management team. Prior to joining Staude Capital, he performed a variety of roles over a period of eight years at Metage Capital, including trading, research analysis and portfolio management.

Before Metage, Robert worked at Endeavour Capital Management, a hedge fund originating from the fixed income arbitrage department of Salomon Brothers. Robert holds a Master's degree in Structural Engineering from the University of Birmingham and is a CFA Charterholder.

James Dow – Investment Manager

Under Mirabella's regulatory license, James is a member of the GVF portfolio management team. James has over twenty years of experience in financial markets, having managed a diverse range of financial instruments in his career.

Prior to working at Staude Capital, James spent sixteen years as an Investment Manager at Metage Capital, a London based investment management firm. Before joining Metage he spent two years as an Investment Manager at Credit Suisse and four years working in various investment support roles at Buchanan Partners, a London based hedge fund manager. James is a CFA Charterholder.

Emma Beall - Middle Office and support

Emma has more than fifteen years' experience in office management and administration roles. She has successfully completed both a degree in Mathematics/Sociology from the University of Bristol and a Business and Secretarial Diploma from Lucie Clayton, a renowned finishing school in London. Since starting her career as a PA at Morgan Stanley, Emma has provided essential office management support for businesses across various sectors, including banking, housing and healthcare.

STAUDE CAPITAL GLOBAL VALUE FUND

Landline (UK): +44 20 3874 2243

miles.staude@globalvaluefund.com.au

Mobile (Australia): 0423 428 972

emma.davidson@globalvaluefund.com.au

Mobile (Australia): 0401 299 885

ir@globalvaluefund.com.au

www.globalvaluefund.com.au